## 769R - Heavy Duty Bottom Mount Runners

# Ablum

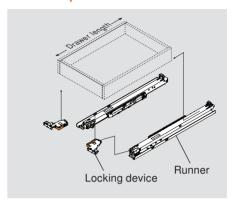
#### **Application**



#### **Description**

- Pre-assembled bottom mount set
- MOVENTO heavy duty full extension concealed runners with BLUMOTION
- **13** (1/2") to **16** (5/8") drawer side thickness
- 19 (3/4") over extension
- For face frame and frameless applications
- Tool-free side-to-side, height and tilt adjustment
- Maximum 6 (1/4") cabinet bottom recess
- 135 lb static load capacity
- Designed to be used with SERVO-DRIVE or TIP-ON BLUMOTION touch-to-open feature

#### **Basic Components**



#### **Applications**









#### Components



#### Set includes:

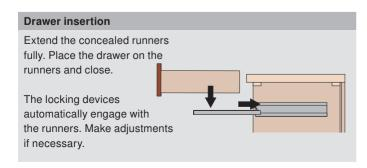
- 1 MOVENTO heavy duty runner set with pre-mounted #6 x 1" wood screws for installation (qty 8)
- 2 Standard locking device (qty 2) with #6 x 5/8" wood screws for installation (qty 4)
- Installation instructions

Interior roll-outs and roll-out shelf applications must be mounted to the bottom of the cabinet or to a fixed shelf/panel.

Overall cabinet depth	Drawer length	MOVENTO set	
610 (24")	<b>533</b> (21")	769R5330S	

NOTE: These runners are for 13 (1/2") to 16 (5/8") drawer side thickness

NOTE: Pre-attached 1/4" spacers should not be removed. Cabinet bottom recess must be 6 (1/4") or less.

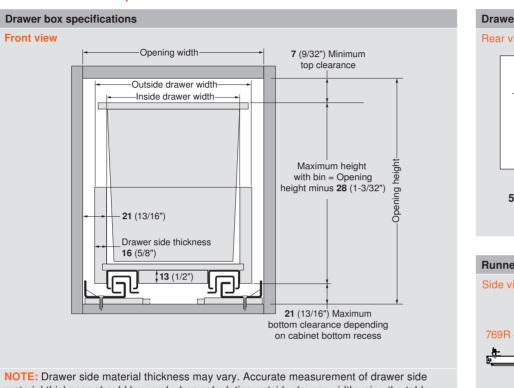


# **Drawer removal** Squeeze orange handles on locking devices. Pull drawer straight out and up.

### **Specifications**

## *Ablum*<sup>®</sup>

#### **Drawer and Cabinet Specifications**



**NOTE:** Drawer side material thickness may vary. Accurate measurement of drawer side material thickness should be used when calculating outside drawer width using the table below. Inside drawer width **must** equal opening width minus **42** (1-21/32") for MOVENTO runners to align and function optimally.

Calculating outside drawer width					
For drawer side thickness	<b>16</b> (5/8")	<b>15</b> (19/32")	<b>13</b> (1/2")	<b>12</b> (15/32")	
Deduct from opening width	<b>10</b> (13/32")	<b>12</b> (15/32")	<b>16</b> (5/8")	<b>18</b> (23/32")	
Example: For 21" opening width and a 5/8" thick drawer, 21" minus 13/32" = 20-19/32" drawer width					


Prawer back preparation

Rear view

7 (9/32") Ø6 x 10
Bore for hook

11 (7/16")

50 (1-15/16") Minimum rear notch



NOTE: T59.K010M spacers, available separately, required for 15/32" and 1/2" thick sub-fronts only. See pg 8 in the MOVENTO brochure.

